

TOWER GROUP'S PROJECT

TOWER GROUP'S NEW PROJECT "LISI PANORAMA" COMBINES PLOTS OF LAND NEAR LISI LAKE. IT IS DISTINGUISHED BY BEAUTIFUL NATURE AND GREENERY, FRESH AIR, AS WELL AS PANORAMIC VIEWS OF THE FOREST AND THE CITY

A DEVELOPMENT PLAN HAS ALREADY BEEN APPROVED FOR EACH PLOT OF LAND





LOCATION

THE PROJECT IS LOCATED IN THE AREA OF LISI LAKE, **4 KILOMETERS FROM TBILISI.**

GD SEE ON MAP



4 KILOMETERS



TBILISI

ADVANTAGES OF LIVING AWAY FROM THE CITY AND AT THE SAME TIME CLOSE TO THE CITY:

PEACE OF MIND

PROXIMITY TO THE CITY CENTER

CLEAN ENVIRONMENT AND AIR

SAFETY


- LESS STRESS
- PRIVACY
- BEING AWAY FROM THE CHAOS AND NOISE OF THE CITY.

THIS IS THE LIST THAT EXPLAINS WHY THE TREND OF MOVING AWAY FROM THE CITY IS FOLLOWED ALL OVER THE WORLD



CITY VIEW FROM THE LANDS OF LISI PANORAMA


C PHOTOS AND VIDEOS TAKEN FROM THE LOCATION





NEAR THE PROJECT, **YOU'LL FIND**





Prestigious Schools



Supermarkets and Pharmacy

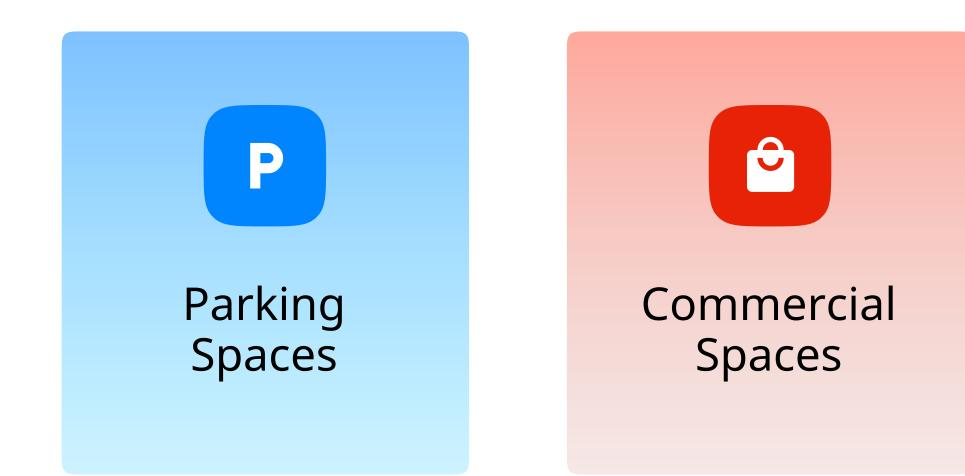




Hippodrome



INFRASTRUCTURE





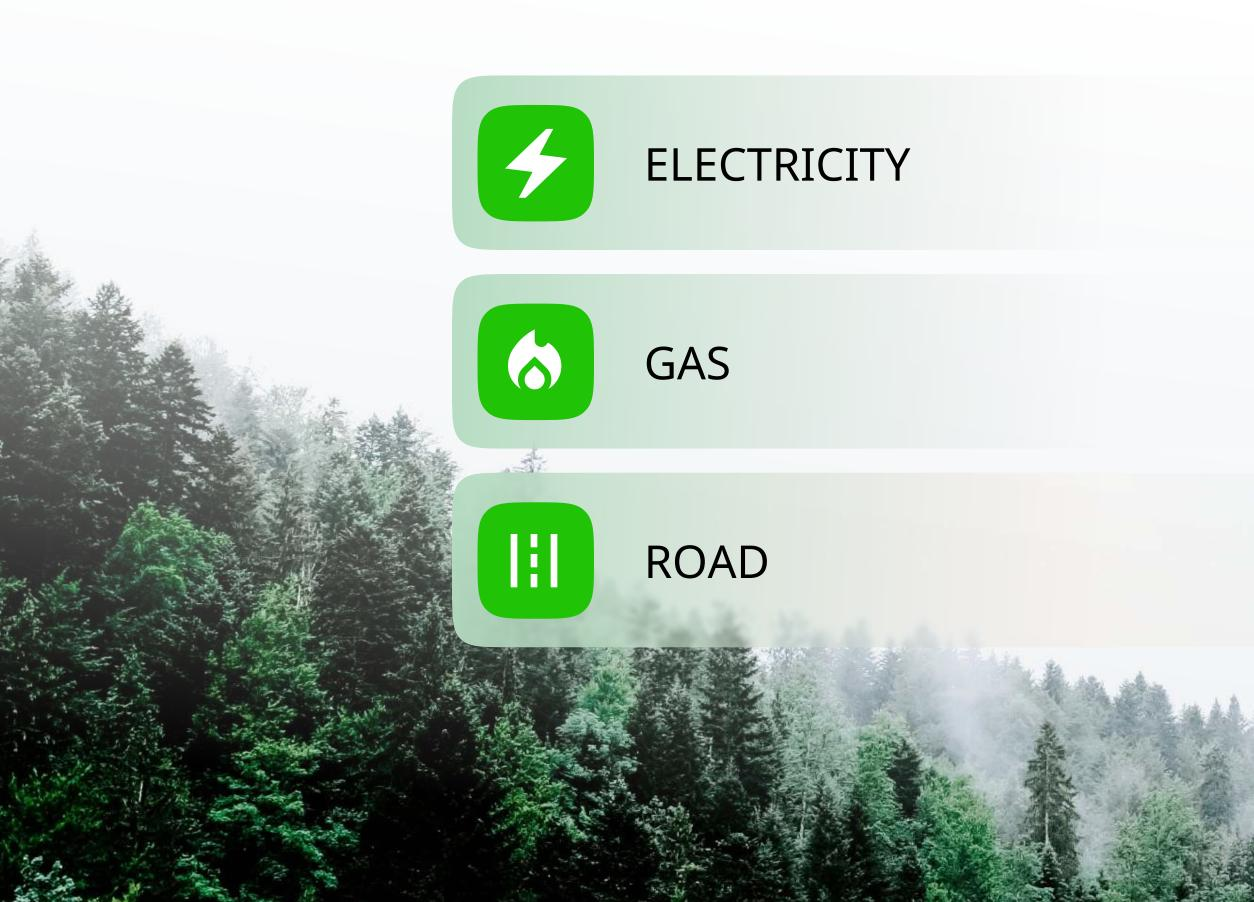


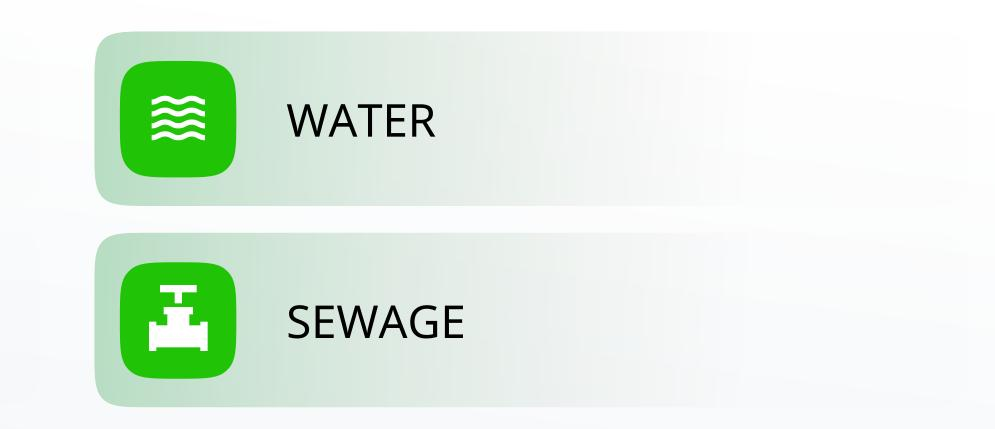
Set al

the second



EACH PLOT OF LAND WILL BE SUPPLIED WITH







TECHNICAL DETAILS AND PRICE

432 SQ.M

MINIMUM LAND AREA

LAND PRICES FROM **77 800\$**

1 122 SQ.M

MAXIMUM LAND AREA





THANKS FOR YOUR ATTENTION

WWW.TG.GE



PANORAMA LISI



